

June 1, 2022

To:ReliabilityFirst Compliance ContactsSubject:RF Compliance Program Update Letter – June 2022

IMPORTANT - Instructions How to Open WebCDMS Using Edge

Microsoft will soon end support for their Internet Explorer (IE) browser platform on June 15, 2022 and begin to auto-divert IE users directly to Edge when accessed after this date. Since there are still web applications (webCDMS) that will continue to run exclusively on IE, there is a solution available whereby users can continue to use these IE based applications (i.e., webCDMS) using Microsoft Edge in the Internet Explorer mode. But users will have to make some changes to their Edge browser settings for this to work.

RF will continue using webCDMS in a reduced capacity through the end of year. WebCDMS will be used to close-out pre-existing (prior to Align) Open Enforcement Actions, to synchronize new and changes to registrations to NERC, and to manage Registered Entity Contacts.

For reference, step-by-step instructions titled "How to Open webCDMS from Edge in IE" mode is attached to this monthly update letter. Additionally, video instructions are available on the Midwest Reliability Organization (MRO) public <u>website</u> that walk through the set-up and log in process. A link to this video presentation is <u>here</u>.

Please read the instructions and watch the short video as they should answer any questions pertaining to this important change. RF web CDMS users should prepare for this change and set-up their systems so they can access and log in to webCDMS with their digital certificates from Edge starting June 15.



Align Update – 6/1/2022

Please read the <u>Align Registered Entity Newsletter - March 2022</u>. It includes valuable updates on the adoption plan for Releases 3 (Audit/Spot-check), and information on how Release 4 has been split into a new Release 4.0 (enhanced audit and scheduling functionality) and Release 4.5 (Inherent Risk Assessments and Compliance Oversight Plans). Release 4 is expected to be released on June 22, 2022 and Release 4.5 is expected to be released in August 2022. The newsletter also includes information on how to access Align and several quick reference links for Align resources.

As a reminder, if Entities have any suggestions or other feedback that they would like to share about Align they can email <u>AskAlign@nerc.net</u>. NERC also has created an Align User Group (AUG) which is a hybrid group consisting of individuals representing the Entities, Regions, and NERC. There are three Stakeholder Compliance and Certification Committee (CCC) members assigned to the AUG (Jennifer Flandermeyer, Silvia Parada Mitchell, and Scott Tomashefsky) which represent Entities. If you have any additional feedback on Align, please provide that feedback to any of the CCC AUG representatives. The AUG uses the <u>Align Project Governance Model</u> to outline its roles and responsibilities.

IMPORTANT - Align System Outage

There will be an Align system outage on June 21, 2022 (3:00 - 9:00 ET) to deploy version 4.0.

NERC Training Resources

In addition to the <u>RF Align page</u>, the <u>NERC Align Project page</u> and <u>FAQ</u> document also contain helpful information. Self-service training resources provided for Registered Entity staff, including training videos and user guides, are available on the <u>NERC Training Site</u>.

As always, stakeholders are welcome to send comments or questions to <u>AskAlign@nerc.net</u>.



ACTION REQUIRED – UPDATE COMPLIANCE CONTACT INFORMATION in CORES and webCDMS

It is essential for all registered entities to periodically review and update their contact information as changes occur. Updating contact information is critical to ensure that our contact data remains fresh, accurate and current always. It also helps to maintain effective communication and avoid inadvertent time delays. **Please verify the names, addresses, phone numbers (cell) and email addresses for each Primary Compliance Contact (PCC), Primary Compliance Officer (PCO/AO), Alternate Compliance Contact (ACC), in both, the RF webCDMS <u>and</u> CORES systems. This helps ensure our Compliance Contact data is the same in both systems. This process will continue until further notice, or until the RF legacy CDMS system is retired.**

Reminder to Register for NERC Alerts

NERC issues NERC alerts to keep registered entities informed about information that impacts the reliability of the BPS. NERC distributes alerts broadly to owners, operators, and users of the BPS in North America based on the NERC Compliance Registry ID (NCR ID). Alerts may be targeted to groups of entities based on their registered function(s) (e.g., BAs, Planning Authorities, GOs, etc.). As a result, it is imperative that all registered entities contact NERC via email at <u>NERC.Alert@nerc.net</u> to enroll or revise its listing for the NERC alert system, as applicable. Alternately, an entity may call the NERC Alerts Hotline at 404-446-9797. Instructions describing how to enroll for NERC alerts are also included within the NERC notification letter provided to new registered entities at the time of registration.

Besides signing up for future NERC alerts, previous alerts can be reviewed on the <u>NERC alerts site</u>. Entities should review all previous NERC alerts that apply to their registration function(s). For more information, visit NERC's <u>About Alerts webpage</u> or review this FAQ. Please note: If a Registered Entity's NERC Alert Contact changes, it is imperative that you also update the NERC Alert contact to ensure that we have the most current and accurate contact information.

Save the Date! 2022 RF Fall Workshop is Sept. 27-28

Please mark your calendar now for September 27-28 as the Annual RF Reliability and Compliance Workshop. The tentative plan for this hybrid event will include a limited number of in-person seats at the RF office in Cleveland, OH, as well as welcoming virtual attendees via WebEx. More information about the topics, agenda and presenters will be available soon, so please keep an eye out for further details in RF newsletters, social media, and Tech Talks.

GRIDSECCON 2022 NERC • E-ISAC • RELIABILITYFIRST

GridSecCon Registration is Open Make Plans to Attend GridSecCon – October 18-19, 2022

Register <u>here</u> for GridSecCon 2022.

NERC, the E-ISAC, and ReliabilityFirst are co-hosting the 11th grid security conference on October 18– 19, with training opportunities available October 17. Once again, GridSecCon will be held virtually.

At GridSecCon 2022 you can participate in:

- World-class training sessions
- Cutting-edge discussions, breakout sessions, and keynotes
- In-depth presentations on emerging cyber and physical threats
- Policy updates, lessons learned, and best practices

This year attendees can optimize their GridSecCon experience and chose breakout sessions from six conference tracks: cyber or physical security, supply chain issues, diversity and inclusion, human performance, and security policy matters.

For sponsorship inquiries, please contact events@eisac.com.



Monthly Technical Talk with RF Call

The next Tech Talk with RF will be held on Monday, June 20 from 2-3:30 p.m. EST.

ReliabilityFirst (RF) offers a regularly scheduled monthly call to provide entities and stakeholders with a forum for addressing topics and questions relevant to reliability, resilience, and security. These calls are typically held on the third Monday of each month from 2:00 to 3:30 p.m. EST.

While RF Subject Matter Experts (SMEs) will provide presentations and updates, they will not address entity-specific questions and issues. These types of questions can be handled offline by using the RF <u>Assist Visit Program</u>. If you have any questions, please reach out to Michelle Cross, Entity Engagement Manager, via <u>email</u> or 216-503-0603.

Event Information

Monday, June 20, 2022 2:00 p.m. – 3:30 p.m. EST (US & Canada) <u>https://reliabilityfirst.webex.com/reliabilityfirst/j.php?MTID=m7206127b13b448ba69c68b8964ab001c</u> Meeting Number: 2301 857 4364 Meeting Password: 0123456789 Join by phone: 1-650-479-3207, Access Code: 2301 857 4364 Please join us on Slido.com using **#TechTalkRF** as the event code

Agenda Topics:

California 2021 Solar PV Events, WECC Analysis plus Solar Growth in the RF Region Curtis Holland – Staff Reliability Specialist, WECC

Tim Fryfogle - Principal Engineer, Resources, Engineering & System Performance, RF

- Curtis will present on the recently published *Multiple Solar PV Disturbances in CAISO* report which details four disturbances resulting in the loss of solar PV resources in California last year. Curtis will discuss causes, mitigations, plus resources available. Tim will provide an overview of solar growth in the RF region, relating how RF stakeholders can learn from these events and prepare as we implement additional inverter-based resources in the Midwest.
- This presentation is especially relevant for Generator Owners with inverter-based resources, Transmission Owners responsible for interconnection agreements, Transmission Operators and Reliability Coordinators providing situational awareness of these resources, and all involved in the planning and modeling of these resources.

RF Committee Overview

Johnny Gest – Manager, Engineering & System Performance, RF

• Johnny will provide an overview of the RF Operations and Planning committees and subcommittees, workplans, and how to get involved.

This presentation is especially relevant to new RF members, plus anyone wanting to learn more about our Reliability Committee, Transmission Performance Subcommittee, Protection Subcommittee, and Generator Subcommittees.

For all Technical Talk with RF calls: <u>WebEx dial-in details</u> will be posted on a monthly basis to the RF website. Please contact <u>Michelle Cross</u>, Entity Engagement Manager, with any questions, suggestions, or topics of interest for future calls.

Compliance Guidance – NERC Practice Guides

NERC compiles Implementation Guidance and CMEP Practice Guides for specific Standards and Requirements, which can be found <u>here (ERO Enterprise - Endorsed Implementation Guidance)</u>.

CMEP Practice Guides address how ERO Enterprise CMEP staff execute compliance monitoring and enforcement activities. Practice Guides are developed and maintained by the ERO Enterprise, although in some cases, may be developed following policy discussions with industry stakeholders. CMEP Practice Guides are posted on the NERC website for transparency.

Violations Reporting

As a reminder, any new violation of a Reliability Standard identified by a Registered Entity should be immediately self-reported to RF via the new Align system. Contact <u>Shirley Ortiz</u>, Senior Paralegal, at (216) 503-0674 with any questions concerning self-reports.

Align Support – ERO Help Desk Ticketing System

If users encounter any access or system problems with Align, CORES, or any of the other NERC applications, first and foremost, try to resolve the issues yourself by using any one of the many self-service resources, guides and videos NERC has have made available to you at https://training.nerc.net/.

If you are unable to resolve the issue on your own, place a ticket using the NERC Helpdesk Ticket Submission System: <u>https://support.nerc.net</u>.

The ERO Help Desk Ticketing System (Footprints) is available to Registered Entity users 24/7 and is monitored by the Regions and NERC. We will do our best to address your questions, concerns, or issues as promptly as possible during normal business hours.

WebCDMS Support

Any issues or questions related to the webCDMS system should be directed to the OATI Help Desk. The Help Desk is available during normal business hours (7 a.m. to 7 p.m. CST) for non-emergencies and 24/7/365 for critical system emergencies. Contact the OATI <u>Help Desk</u> by email or at (763) 2012020. (Any questions pertaining to compliance with the NERC Reliability Standards should be directed to RF, not the Help Desk.)

2	2022 Upcoming Standards Subject to Future Enforcement				
CIP-012-1	Cyber Security – Communications between Control Centers	July 1, 2022			
PRC-002-2	Disturbance Monitoring and Reporting Requirements (100% compliance for Requirements R2–R4, R6–R11)	July 1, 2022			
CIP-005-7	Cyber Security — Electronic Security Perimeter(s)	October 1, 2022			
CIP-010-4	Cyber Security — Configuration Change Management and Vulnerability Assessments	October 1, 2022			
CIP-013-2	Cyber Security - Supply Chain Risk Management	October 1, 2022			
PRC-024-3	Frequency and Voltage Protection Settings for Generating Resources	October 1, 2022			

2	2023 Upcoming Standards Subject to Future Enforcement				
TPL-007-4	Transmission System Planned Performance for Geomagnetic Disturbance (R3, R4,4.1, 4.1.1-4.1.2, 4.2, 4.3, 4.3.1, R8, 8.1, 8.1.1-8.1.2, 8.3, 8.3.1)	January 1, 2023			
EOP-011-2	Emergency Preparedness and Operations	April 1, 2023			
IRO-010-4	Reliability Coordinator Specification and Collection	April 1, 2023			
TOP-003-5	Operational Reliability Data	April 1, 2023			
TPL-001-5.1	Transmission System Planning Performance Requirements	July 1, 2023			

2024 Upcoming Standards Subject to Future Enforcement

CIP-007-4	Cyber Security – Personnel & Training	January 1, 2024
CIP-011-3	Cyber Security - Information Protection	January 1, 2024
TPL-007-4	Transmission System Planned Performance for Geomagnetic Disturbance Events (Requirements R7, 7.1–7.3, 7.3.1–7.3.2, 7.4, 7.4.1–7.4.3, 7.5, 7.5.1., R11, 11.1–11.3, 11.3.1–11.3.2, 11.4, 11.4.1–11.4.3, 11.5, and 11.5.1)	January 1, 2024
FAC-003-5	Transmission Vegetation Management	April 1, 2024
FAC-011-4	System Operating Limits Methodology for the Operations Horizon	April 1, 2024
FAC-014-3	Establish and Communicate System Operating Limits	April 1, 2024
IRO-008-3	Reliability Coordinator Operational Analyses and Real-time Assessments	April 1, 2024
PRC-023-5	Transmission Relay Loadability Implementation Plan	April 1, 2024
PRC-002-3	Disturbance Monitoring and Reporting Requirements Implementation Plan	April 1, 2024
PRC-026-2	Relay Performance During Stable Power Swings Implementation Plan	April 1, 2024
TOP-001-6	Transmission Operations	April 1, 2024

Please refer to the <u>U.S. Effective Dates</u> page on the NERC website for additional detail.

Periodic Data Submittals Due in June 2022 - None

Periodic Data Submittals Due in July 2022					
07/20/2022	FAC-003-4	GO, TO	FAC-003-4 - Transmission Vegetation Management: Q2, 2022 Vegetation Outage Report – Align Data Submittal		

How to open webCDMS, from Edge, in Internet Explorer Mode

- 1) Open Edge
- 2) Navigate to <u>www.cdms.oati.com</u>
- 3) Choose "OK" in Certificate popup
- 4) Go to ellipsis



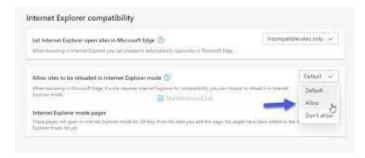
- 5) Select "Settings"
- 6) Click on "Default browser"

ettings	Default browser		
Q Search settings	Microsoft Edge is your default browser		Make default
Profiles Privacy, search, and services O Appearance	Internet Explorer compatibility		
 Start, home, and new tabs Share, copy and paste Cookies and site permissions Default browser 	Let Internet Explorer open sites in Microsoft Edge 💿 When bewaring in Internet Explorer you can choose to automatically open sites in Microsoft Edge	Incompatible sites only (I	Recommended) 🗸
 ✓ Downloads ※ Family A[↑] Languages Printers 	Allow sites to be reloaded in Internet Explorer mode When browing in Microsoft Edge, if a cite request internet Explorer for compatibility, your Explorer mode. For this setting change to take effect, restart your browser	u can choose to reload it in Interne	Default ~
System System Reset settings Phone and other devices ☆ Accessibility & About Microsoft Edue		Date added Expir	

7) To the right of Allow sites to be reloaded in Internet Exploder mode: Change "Default" to "Allow"

Settings	Default browser		
Q Search settings	Microsoft Edge is your default browser		
 Profiles Provacy, search, and services Appearance Start, home, and new tabs Share, copy and paste Share, copy and paste Default browser Default browser Default browser Stanity Samily Arguages Profuses 	Internet Explorer compatibility Let Internet Explorer open sites in Microsoft Edge ① Men browskip in Internet Explorer you can choose to automatically open sites in Microsoft Edge Allow sites to be reloaded in Internet Explorer mode ① Men browskip in Microsoft Edge, if a site requires Internet Explorer for compatibility, you can de Edge For this setting change to take effect, restart your browser	compatible sites only (Recommended) Default societ to rebad it in Internet	×
System System Reset settings Phone and other devices Accessibility Accessibility About Microsoft Edge	Internet Explorer mode pages These pages will open in internet Explorer mode for 20 days from the date you add the page. You internet Explorer mode Page Date add Page Date add Import Explorer mode. 3/23/20	u have 1 page that'll automatically open in	Add

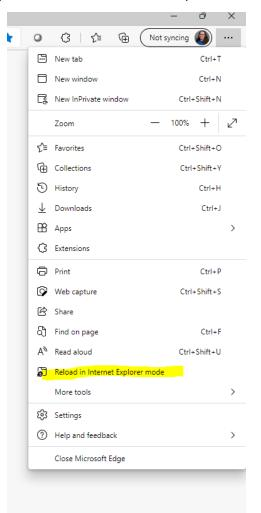
How to open webCDMS, from Edge, in Internet Explorer Mode



- 8) Click on "Restart"
- 9) When browser reopens go back to webCDMS tab and click "OK" on Certificate popup
- 10) Click on Ellipsis



11) Select "Reload in Internet Explorer mode"



How to open webCDMS, from Edge, in Internet Explorer Mode

12) In popup, click toggle for "Open this page in Internet Explorer Mode" to remember this preference and click "Done"

🗙 🖾 Newtah	🗙 🔺 at Trings Inpu
🖉 🖞 https://#ittengs.how	
This page is open in Internet Explorer X mode	
Most pages work better in Microsoft Edge. For excutity Hactors, we recommend you have this mode as soon as you're dant browsing this page. Learn more Open this page in Internet Explorer mode reft fixer Manage	
Compatibility Model: (11) Restanced Model: On Comparison	
	Attps://withergo.tow Attps://withergo

13) Enter User Login credentials



ERO Enterprise Periodic Data Submittals Schedule

2022 Consolidated ERO Enterprise Periodic Data Submittals Schedule

Background

The Compliance Enforcement Authority (CEA) requires Periodic Data Submittals (PDS) in accordance with the schedule stated in the applicable Reliability Standards, as established by the CEA, or as-needed, in accordance with the NERC Rules of Procedure (RoP), Appendix 4C Section 3.6. The purpose of this schedule is to provide registered entities a consistent list of required Reliability Standard Periodic Data Submittals throughout the Electric Reliability Organization (ERO) Enterprise. For the current transition of moving PDS reporting from legacy tools into Align, some of the below reporting dates may be impacted as tool functionality is developed. The Regional Entities will work with each entity, as the need arises, to extend any reporting deadlines while facilitating reporting as close to the below dates as possible." NERC and the Regional Entities (REs) may also request data or information under Sections 800 or 1600 of the NERC RoP; these data requests are not included on this schedule.

The registered entities must provide the required information to the CEA in the format and by the required date specified in the request. The CEA reviews the data submittal to determine compliance with the Reliability Standards and may request additional data and/or information if necessary. If the CEA's review of the data submittal indicates a potential noncompliance with a Reliability Standard requirement by the registered entity, the CEA performs a Preliminary Screen of the potential noncompliance in accordance with NERC RoP, Appendix 4C Section 3.8. As of 2021, all registered entities who use the Align tool for submitting data to their CEA will use the Align tool for the submission of Periodic Data Submittals; except as noted in the table. For additional information, please discuss with your CEA compliance contact.

	ERO Enterprise Data Submittal Schedule				
	ERO-Wide Data Submittal Schedule				
Reliability Standard	Requirement(s)	Submit To	Submittal Frequency	Proposed Due Dates	
<u>BAL-003-2</u> 1	R1	NERC	Annually	Per dates as detailed in BAL-003-2 Reliability Standard Attachment A's Timeline for Balancing Authority Frequency Response and Frequency Bias Setting Activities.	
<u>EOP-004-4</u> ²	R2	NERC	Per Standard	Event Driven	
<u>EOP-008-2</u>	R8	RE	Per Standard	Within six calendar months of the date when the functionality is lost	

¹ Data is reported through the NERC Balancing Authority Submittal Site (BASS) rather than through Align. This site is maintained by the NERC Resource Subcommittee

RELIABILITY | RESILIENCE | SECURITY

² Data is reported to the NERC System Awareness team (per attachment 1 of EOP-004-4) as well as through Align

	ERO Enterprise Data Submittal Schedule				
<u>FAC-003-4</u>	C.1.4	RE	Quarterly	20 days after the end of the quarter	
PRC-002-2	R12	RE	Per Standard	Within 90 calendar days of the discovery of a failure of the recording capability for the SER, FR or DDR data	
<u>PRC-023-4</u>	R5	RE	Annually	At least once each calendar year, with no more than 15 months between reports. This applies only if the entity chooses to set relays on circuits according to Criterion 12 of R1.	
<u>PRC-023-4</u>	R6.2	RE	Per Standard	Within 30 calendar days of the establishment of the initial list and within 30 days of any changes to list	
<u>TPL-001-4</u>	Multiple See Footnote 12	RE	Per Standard	After the PC or TP receives assurance from their applicable regulatory authorities or governing bodies responsible for electric service issues do not object to the use of Non-Consequential Load Loss under footnote 12. See Appendix A for additional details on the ERO process for the determination as described in Attachment 1 of TPL-001-4.	
<u>TPL-007-4</u>	R7.4	RE	Per Standard	Within a timely manner following the identification of the responsible entity being unable to implement the CA within the timetable submitted for Part 7.3 and prior to the end date of the submitted timetable.	
<u>TPL-007-4</u>	R11.4	RE	Per Standard	Within 1 year of completion of the supplemental GMD Vulnerability Assessment and in a timely manner after determining that the implementation of the CAP by the responsible entity will require an extension of the timetable submitted per R11.3.	
	RE-Specific Data Submittal Schedule				
Reliability Standard	Requirement(s)	Submit To	Submittal Frequency	Proposed Due Dates	
BAL-001-TRE-2	R1	Texas RE	Per Standard	Within 14 calendar days after each Frequency Measurable Event.	
<u>BAL-001-TRE-2</u>	R2.2	Texas RE	Per Standard	By the end of the month in which the Primary Frequency Response calculation results were completed.	

Appendix A: Full Requirement Text or Subpart

Reliability Standard	Requirement(s)	Full Text of Requirement or subpart
<u>BAL-003-2</u>	R1	Each Frequency Response Sharing Group (FRSG) or Balancing Authority that is not a member of a FRSG shall achieve an annual Frequency Response Measure (FRM) (as calculated and reported in accordance with Attachment A) that is equal to or more negative than its Frequency Response Obligation (FRO) to ensure that sufficient Frequency Response is provided by each FRSG or BA that is not a member of a FRSG to maintain Interconnection Frequency Response equal to or more negative than the Interconnection Frequency Response Obligation.
<u>EOP-004-4</u>	R2	Each Responsible Entity shall report events specified in EOP-004-4 Attachment 1 to the entities specified per their event reporting Operating Plan by the later of 24 hours of recognition of meeting an event type threshold for reporting or by the end of the Responsible Entity's next business day (4 p.m. local time will be considered the end of the business day).
<u>EOP-008-2</u>	R8	Each Reliability Coordinator, Balancing Authority, and Transmission Operator that has experienced a loss of its primary or backup functionality and that anticipates that the loss of primary or backup functionality will last for more than six calendar months shall provide a plan to its Regional Entity within six calendar months of the date when the functionality is lost, showing how it will re-establish primary or backup functionality.
<u>FAC-003-4</u>	C.1.4	 The applicable Transmission Owner and applicable Generator Owner will submit a quarterly report to its Regional Entity, or the Regional Entity's designee, identifying all Sustained Outages of applicable lines operated within their Rating and all Rated Electrical Operating Conditions as determined by the applicable Transmission Owner or applicable Generator Owner to have been caused by vegetation, except as excluded in footnote 2, and including as a minimum the following: The name of the circuit(s), the date, time and duration of the outage; the voltage of the circuit; a description of the cause of the outage; the category associated with the Sustained Outage; other pertinent comments; and any countermeasures taken by the applicable Transmission Owner or applicable Generator Owner
		 Owner. A Sustained Outage is to be categorized as one of the following: Category 1A — Grow-ins: Sustained Outages caused by vegetation growing into applicable lines, that are identified as an element of an IROL or Major WECC Transfer Path, by vegetation inside and/or outside of the ROW; Category 1B — Grow-ins: Sustained Outages caused by vegetation growing into applicable lines, but are not identified as an element



		of an IROL or Major WECC Transfer Path, by vegetation inside and/or outside of the ROW;
		 Category 2A — Fall-ins: Sustained Outages caused by vegetation falling into applicable lines that are identified as an element of an IROL or Major WECC Transfer Path, from within the ROW;
		 Category 2B — Fall-ins: Sustained Outages caused by vegetation falling into applicable lines, but are not identified as an element of an IROL or Major WECC Transfer Path, from within the ROW;
		 Category 3 — Fall-ins: Sustained Outages caused by vegetation falling into applicable lines from outside the ROW;
		 Category 4A — Blowing together: Sustained Outages caused by vegetation and applicable lines that are identified as an element of an IROL or Major WECC Transfer Path, blowing together from within the ROW;
		 Category 4B — Blowing together: Sustained Outages caused by vegetation and applicable lines, but are not identified as an element of an IROL or Major WECC Transfer Path, blowing together from within the ROW.
		The Regional Entity will report the outage information provided by applicable Transmission Owners and applicable Generator Owners, as per the above, quarterly to NERC, as well as any actions taken by the Regional Entity as a result of any of the reported Sustained Outages.
		Each Transmission Owner and Generator Owner shall, within 90-calendar days of the discovery of a failure of the recording capability for the SER, FR or DDR data, either:
<u>PRC-002-2</u>	R12	Restore the recording capability, or
		 Submit a Corrective Action Plan (CAP) to the Regional Entity and implement it.
<u>PRC-023-4</u>	R5	Each Transmission Owner, Generator Owner, and Distribution Provider that sets transmission line relays according to Requirement R1 criterion 12 shall provide an updated list of the circuits associated with those relays to its Regional Entity at least once each calendar year, with no more than 15 months between reports, to allow the ERO to compile a list of all circuits that have protective relay settings that limit circuit capability.
<u>PRC-023-4</u>	R6.2	Provide the list of circuits to all Regional Entities, Reliability Coordinators, Transmission Owners, Generator Owners, and Distribution Providers within its Planning Coordinator area within 30 calendar days of the establishment of the initial list and within 30 calendar days of any changes to that list.
<u>TPL-001-4</u>	Multiple See Footnote 12	An objective of the planning process is to minimize the likelihood and magnitude of Non-Consequential Load Loss following planning events. In limited circumstances, Non-Consequential Load Loss may be needed throughout the planning horizon to ensure that BES performance

<u>TPL-007-4</u>	R7.4	 requirements are met. However, when Non-Consequential Load Loss is utilized under footnote 12 within the Near-Term Transmission Planning Horizon to address BES performance requirements, such interruption is limited to circumstances where the Non-Consequential Load Loss meets the conditions shown in Attachment 1. In no case can the planned Non-Consequential Load Loss under footnote 12 exceed 75 MW for US registered entities. The amount of planned Non-Consequential Load Loss for a non-US Registered Entity should be implemented in a manner that is consistent with, or under the direction of, the applicable governmental authority or its agency in the non-US jurisdiction. The CAP shall: R7.4 Be submitted to the Compliance Enforcement Authority (CEA) with a request for extension of time if the responsible entity is unable to implement the CAP within the timetable provided in Part 7.3. The submitted CAP shall document the following: 7.4.1. Circumstances causing the delay for fully or partially implementing the selected actions in Part 7.1 and how those circumstances are beyond the control of the responsible entity; 7.4.2. Revisions to the selected actions in Part 7.1, if any, including utilization of Operating Procedures, if applicable; and 7.4.3. Updated timetable for implementing the selected actions in
<u>TPL-007-4</u>	R11.4	 Part 7.1. The CAP shall: R11.4 Be submitted to the CEA with a request for extension of time if the responsible entity is unable to implement the CAP within the timetable provided in Part 11.3. The submitted CAP shall document the following: 11.4.1. Circumstances causing the delay for fully or partially implementing the selected actions in Part 11.1 and how those circumstances are beyond the control of the responsible entity; 11.4.2. Revisions to the selected actions in Part 11.1, if any, including utilization of Operating Procedures, if applicable; and 11.4.3. Updated timetable for implementing the selected actions in Part 11.1.
Reliability Standard	Requirement(s)	Full Text of Requirement or subpart
BAL-001-TRE-2	R1	The Balancing Authority shall identify Frequency Measurable Events (FMEs), and within 14 calendar days after each FME the Balancing Authority shall notify the Compliance Enforcement Authority and make FME information (time of FME (t(0)), pre-perturbation average frequency, post-perturbation average frequency) publicly available.
BAL-001-TRE-2	R2.2	The calculation results shall be submitted to the Compliance Enforcement Authority and made available to the Generator Owner by the end of the month in which they were completed.



Appendix B: TPL-001-4 Use of Footnote 12 for Non-Consequential Load Loss Review Process

Background

This Electric Reliability Organization (ERO) Enterprise³ TPL-001-4: Use of Footnote 12 for Non-Consequential Load Loss Review Process document addresses how ERO Enterprise staff will jointly review requests to utilize footnote 12 for Non-Consequential Load Loss under TPL-001-4 to determine whether it would cause any Adverse Reliability Impact in a timely, structured, and consistent manner.

NERC Compliance Assurance will maintain this document under existing ERO Enterprise processes. This document will be reviewed and updated by NERC Compliance Assurance, as needed.

Definitions

For purposes of this process, the following capitalized terms will have the definitions set forth in the NERC Glossary of Terms. For ease of reference, the definitions of the following terms that are used in this process are also included below.

Adverse Reliability Impact – The impact of an event that results in frequency-related instability; unplanned tripping of load or generation; or uncontrolled separation or cascading outages that affects a widespread area of the Interconnection.

Consequential Load Loss – All Load that is no longer served by the Transmission system as a result of Transmission Facilities being removed from service by a Protection System operation designed to isolate the fault.

Non-Consequential Load Loss – Non-Interruptible Load loss that does not include: (1) Consequential Load Loss, (2) the response of voltage sensitive Load, or (3) Load that is disconnected from the System by end user equipment.

These additional capitalized terms are also used in this process and have the definitions set forth below.

Affected Regional Entity (ARE) – A Regional Entity, other than the Lead Regional Entity, in which the Multi-Region Registered Entity participating in coordinated oversight is registered for various NERC functional responsibilities.

Compliance Enforcement Authority (CEA) – NERC or the Regional Entity in their respective roles of monitoring and enforcing compliance with the NERC Reliability Standards.

³ The ERO Enterprise is comprised of NERC and the Regional Entities.

Coordinated Oversight – The agreed upon steps and activities that a Lead Regional Entity and Affected Regional Entity(ies) follow for coordinating activities associated with delegated functions (e.g., compliance and enforcement, system events, etc.) for Multi-Region Registered Entities that have been approved for participation in the Program.

Lead Regional Entity (LRE) – The Regional Entity selected by the Electric Reliability Organization (ERO) Enterprise to lead coordinated efforts related to oversight of a Multi-Region Registered Entity participating in the Program. When appropriate, the ERO Enterprise may designate more than one LRE. The designated LRE could be changed, as agreed upon by the ERO Enterprise. In the event of a change, the registered entity will be notified 60 days prior to the effective date of the change.

Multi-Region Registered Entity (MRRE) – For the purposes of this guide, a registered entity—or two or more registered entities that are corporate affiliates—performing bulk electric system (BES) functions in two or more Regional Entities that has been approved for coordinated functions and responsibilities by the ERO Enterprise. It is acknowledged there are other registered entities that are corporate affiliates and performing BES functions in two or more Regional Entities that or more Regional Entities that are corporate.

Process Overview

If a Planning Coordinator (PC) or Transmission Planner (TP) (entity) has determined that the use of Non-Consequential Load Loss under Table 1, footnote 12 is needed as an element of a Corrective Action Plan in Year One of the Planning Assessment, then the entity must ensure that the applicable regulatory authorities or governing bodies responsible for retail electric service issues do not object to the use of Non-Consequential Load Loss under footnote 12, and then submit a request the ERO for a determination of whether there are any Adverse Reliability Impacts caused by the request to utilize footnote 12 for Non-Consequential Load Loss, if certain conditions are met as outlined in Attachment 1 of TPL-001-4.

Attachment 1 indicates that the applicable regulatory authorities or governing bodies responsible for electric service must object or not object to the use of non-consequential load loss prior to a final ERO review and determination if either:

- 1. The voltage level of the Contingency is greater than 300 kV:
 - a. The Contingency analyzed involves BES Elements at multiple System voltage levels, the lowest System voltage level of the element(s) removed for the analyzed Contingency determines the stated performance criteria regarding allowances for Non-Consequential Load Loss under footnote 12, or
 - b. For a non-generator step up transformer outage Contingency, the 300 kV limit applies to the low-side winding (excluding tertiary windings). For a generator or generator step up transformer outage Contingency, the 300 kV limit applies to the BES connected voltage (high-side of the Generator Step Up transformer)
- 2. The planned Non-Consequential Load Loss under footnote 12 is greater than or equal to 25 MW.

Once assurance has been received that the applicable regulatory authorities or governing bodies responsible for retail electric service issues do not object to the use of Non-Consequential Load Loss

under footnote 12, the Planning Coordinator or Transmission Planner will submit a request to the ERO for a determination of whether there are any Adverse Reliability Impacts caused by the request to utilize footnote 12 for Non-Consequential Load Loss. The burden to provide a sufficient basis for why the use of Non-Consequential Load Loss under footnote 12 does not result in Adverse Reliability Impacts is on the submitting entity. It is the responsibility of the joint Regional Entity and NERC team to review the submission and make a determination of whether the entity has demonstrated that the use of Non-Consequential Load Loss under footnote 12 does not result in Adverse Reliability Impacts.

The steps outlined here should be followed to ensure a timely, structured, and consistent approach to determining whether any Adverse Reliability Impacts are caused by the request to utilize footnote 12 for Non-Consequential Load Loss.

The entity will work with the Regional Entity designated as its Compliance Enforcement Authority (CEA) as outlined in this process and shown in **Figure 1: Non-Consequential Load Loss Review Process Flow Chart**. For MRREs in Coordinated Oversight, the CEA for this process is the Lead Regional Entity (LRE). The LRE will coordinate with the Affected Regional Entity(ies) (ARE) and the ARE(s) may participate in the joint review as well.

Step 1 – Registered Entity Submittal

If a PC or TP has determined that the use of Non-Consequential Load Loss under footnote 12 is needed as an element of a Corrective Action Plan in Year One of the Planning Assessment and meets the criteria in Attachment 1 Section III.1 or III.2, and assurance has been received that the applicable regulatory authorities or governing bodies responsible for retail electric service issues do not object to the use of Non-Consequential Load Loss under footnote 12, then the entity will contact their Compliance Enforcement Authority (CEA) to coordinate submittal of the necessary information.

The entity shall submit the requisite data through the Align tool in the Periodic Data Submittal portlet; using the Secure Evidence Locker as needed. The CEA will acknowledge receipt of the submission within 15 days and review that all information requested in Align is provided in the entity's submittal. If the submittal is incomplete, the CEA will inform the entity to resubmit and the process will restart. The CEA will notify NERC Compliance Assurance when acknowledging receipt of the submission.

The entity submitting the request may withdraw the request any time prior to the CEA communicating the final determination.

Step 2 – ERO Enterprise Review

The CEA and NERC will form an ERO Enterprise Review Panel (review panel) comprised of not less than four (4) total individuals from the Region and NERC. The review panel will perform a review of the submitted information and develop a preliminary determination of whether any Adverse Reliability Impacts are caused by the request to utilize footnote 12 for Non-Consequential Load Loss within 90 days of its acknowledgement of the receipt of submission. During its review, the review panel may work through the CEA to request additional information from the entity submitting the request.

If the review panel determines it will be unable to complete its review within the established timeframe, the review panel, based on consultation with the managers of NERC Compliance Assurance and NERC Power System Analysis, will establish a revised timeline for completing its review. The revised timeline for review and determination will be provided to the entity by the CEA.

Step 3 – ERO Determination

The review panel will present to the NERC Vice President of Engineering and Standards for approval of the preliminary determination as the ERO determination. The review panel will communicate the ERO determination and rationale to NERC Compliance Assurance and the CEA.

The CEA will then communicate the ERO determination in writing to the entity along with the rationale for the determination within 30 days of NERC's Vice President of Engineering and Standards receiving the review panel's preliminary determination.

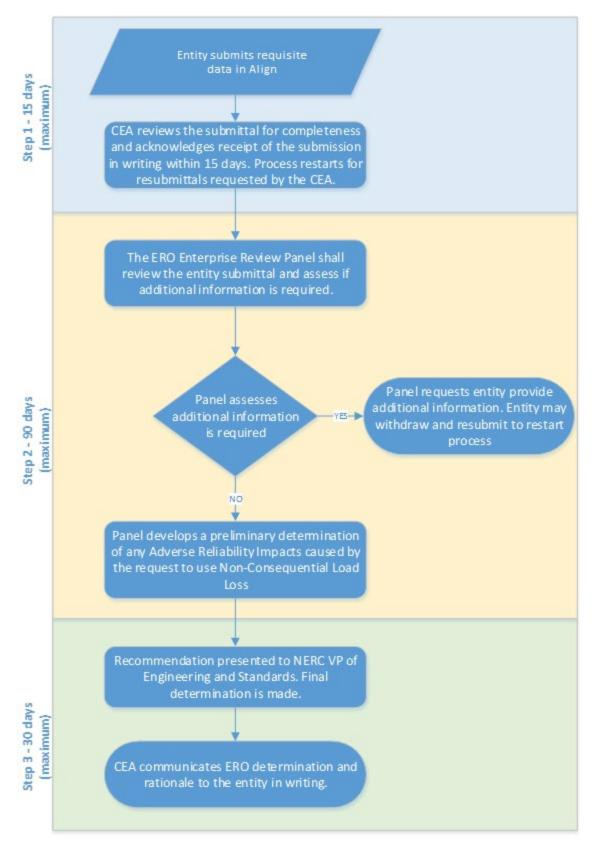


Figure 1: Non-Consequential Load Loss Review Process Flow Chart

Appendix C: TPL-007-4 CAP Extension Request Review Process

Background

This Electric Reliability Organization (ERO) Enterprise TPL-007-4 Corrective Action Plan (CAP) Extension Review Process document addresses how ERO Enterprise Compliance Monitoring and Enforcement staff (CMEP staff) will jointly review requests for extensions to CAPs developed under TPL-007-4 to ensure a timely, structured and consistent approach to CAP extension request submittals and processing.

NERC Compliance Assurance will maintain this document under existing ERO Enterprise processes. This document will be reviewed and updated by NERC Compliance Assurance, as needed.

Process Overview

If a registered entity (entity) has determined that a Corrective Action Plan (CAP) developed in accordance with TPL-007-4 Requirements R7 or R11 cannot meet the timetable provided per R7 Part 7.3 or R11 Part 11.3 due to situations beyond the control of the responsible entity, then the entity will submit an extension request to the ERO Enterprise for approval prior to the original required CAP completion date.

The steps outlined here should be followed to ensure a timely, structured, and consistent approach to extension request submittals and processing.

The entity will work with the Regional Entity designated as its CEA as outlined in this process. The entity submitting the extension request will be referred to as the 'submitting entity' and may represent only itself or multiple registered entities who have developed a joint extension request. The submitting entity is responsible for ensuring all registered entities who are jointly submitting the extension request are listed in the requested information below and for distributing any communications from its CEA to the other entities that are part of the joint extension request. If a joint extension request is submitting entity's CEA will perform the steps outlined in this process and will be responsible for coordinating with the Regional Entity(ies) that are the designated CEA for the additional entities party to the joint extension request.

For entities in Coordinated Oversight, the CEA for this process is the Lead Regional Entity (LRE). The LRE will coordinate with the Affected Regional Entity(ies) (ARE) and the AREs may participate in the joint review as well.

Step 1 – Registered Entity Submittal

If an entity determines that it cannot meet the required timetable for completing a CAP, the submitting entity will contact their CEA to coordinate submittal of an extension request. The submitting entity will submit the requisite data to their CEA through Align and the Secure Evidence Locker as needed.

Entities are encouraged to submit the extension request as soon as they are aware they will not meet the CAP completion date but no later than 60 days before the original required completion date to allow the CEA and NERC time to approve the extension request before the original required completion date.

If CAP extension requests are submitted less than 60 days before the original required completion date, the CEA and NERC may not have sufficient time to review the extension request before the required completion date. This could cause the entity not to meet its obligations under TPL-007-4 R7 Part 7.3 and R11 Part 11.3. It is the submitting entity's responsibility to ensure that all information detailed in TPL-007-4 Part 7.4 or 11.4 and requested in Align is provided in the entity's extension request submittal to facilitate the CEA and NERC review.

Step 2 – ERO Enterprise Review

The CEA will acknowledge receipt of the submission in writing within 15 days and review that all information detailed in TPL-007-4 R7 Part 7.4 or R11 Part 11.4 and requested in Align is provided in the submitting entity's extension request submittal. The CEA will work with the submitting entity to provide any missing information and will notify NERC of the extension request submittal when acknowledging receipt of the submission.

CMEP staff from the CEA and NERC will then perform a joint review of (1) the situation(s) beyond the control of the entity preventing implementation of the CAP within the identified timetable; and (2) the revisions to the CAP and updated timetable for implementing the selected actions. Any additional information requested to support the extension request review will be coordinated with the submitting entity by the CEA. The CEA and NERC will complete the review within 45 days or provide notification to the submitting entity that they are extending the time needed for review.

The Standard language states that an entity will submit an extension request for a full or partial delay in the implementation of the CAP within the timetable provided in TPL-007-4 R7 Part 7.3 or R11 Part 11.3. The determination whether to approve the extension request will be based on the specific facts and circumstances provided as to how the situations causing the delay in completing the CAP are beyond the control of the entity.

Examples of situations beyond the control of the responsible entity include, but are not limited to:

- Delays resulting from regulatory/legal processes, such as permitting;
- Delays resulting from stakeholder processes required by tariff;
- Delays resulting from equipment lead times; or
- Delays resulting from the inability to acquire necessary Right-of-Way.

Due diligence to order equipment, plan Right-of-Ways, obtain permits, etc., will be considered as part of the determination of whether a particular set of facts and circumstances constitute situations beyond the control of the entity. Additionally, cost may be a factor in whether a particular set of facts and



circumstances constitute situations that are beyond the control of the entity. However, the cost of mitigation alone is not likely to be determined to be a situation that is beyond the control of the entity.

Step 3 – Registered Entity Notification

The CEA will communicate the approval or denial of the extension request or continuation of the time needed to review the extension request in writing to the submitting entity including the rationale for the determination. For any continuation of the review, the CEA will also provide the submitting entity a revised timeline for when the determination will be provided.

